# Nuriyatin\_2020\_J.\_Phys.\_\_Conf. \_Ser.\_1470\_012066\_report1

**Submission date:** 30-Jul-2020 09:22AM (UTC+0700)

**Submission ID:** 1363836956

File name: Nuriyatin\_2020\_J.\_Phys.\_\_Conf.\_Ser.\_1470\_012066.pdf (1,000.33K)

Word count: 3948

Character count: 21085

# Journal of Physics: Conference Series

# PAPER · OPEN ACCESS

Learning design of *geometri lukis* to support the prospective teachers' problem posing ability

To cite this article: S Nuriyatin and S Widadah 2020 J. Phys.: Conf. Ser. 1470 012066

View the article online for updates and enhancements.



# IOP | ebooks™

Bringing together innovative digital publishing with leading authors from the global scientific community.

Start exploring the collection-download the first chapter of every title for free.

This content was downloaded from IP address 36.67.34.105 on 14/04/2020 at 08:39

# Learning design of *geometri lukis* to support the prospective teachers' problem posing ability

#### S Nuriyatin and S Widadah

Mathematics Education Department, STKIP PGRI Sidoarjo, Indonesia

Email: sitinuriyatin@gmail.com

Abstract. This study aims to design the design of mathematics Geometri Lukis to support the ability to submit pre-service mathematic teachers. Design research is chosen as a type of research consisting of preliminary design, experimental pilot and teaching experiment. By integrating the ability to submit questions in painting geometry, learning design was obtained with the local instructional theory which included activities: The pilot experiment was carried out in STKIP PGRI Sidorajo by involving 6- semester 4th pre-service mathematics teachers. This activity was held for 3 meetings, with the following activities: 1) pre-test, 2) propose question- related the procedure of sketch lines and angels according to condition and term have given and solved it, 3) sketch lines or angles by propose new question to difficulties incomplete question the beginning and solve it, 4) sketch lines and angles by proposing another new question is appropriate with condition and term to have given and solve it, when students could complete of istimewa angle using dividing angles and lines concept. The things that are done in the Preliminary design phase are: 1) analyzing the learning objectives, 2) determining and determining the initial conditions of the study, 3) designing and discussing the conjecture or HLT to be developed.

#### 1. Introduction

A teacher should have four, namely pedagogical competence, personal competence, social competence, and professional competence. Each of these competencies is very closely related to one another. In this pedagogic competence, a teacher is required to master skills in all learning processes. These pedagogical skills include mastery of the foundation of education, mastery of learning materials, ability to develop learning programs, ability to carry out learning programs, and the ability to assess learning processes and outcomes. Each of these abilities has an important role. One of the activities on pedagogic competence that is always carried out in the learning process is the assessment process [1-4].

A pre-service teacher needs to have assessment skills. The activity that must be carried out by the teacher in the assessment begins with the activity of making questions according to the material to be tested. This activity is called problem posing. Problem posing is an important part of mathematics learning [5]. As a student pre-service teacher this activity is closely related to the assessment activities that must be owned. However, based on the pretest related to the submission of questions on the material of sketch Geometri Lukis shows that some teacher-students is still lacking the ability to submit or raise some questions about prospective mathematics.

#### 2. Theoretical Background

2.1. Problem Posing and Geometri Lukis

Content from this work may be used under the terms of the Creative Commons Attribution 3.0 licence. Any further distribution of this work must maintain attribution to the author(s) and the title of the work, journal citation and DOI.

Published under licence by IOP Publishing Ltd

Problem posing is an important activity in mathematic that has several advantages [6-7]. Problem posing is of central importance in the discipline of mathematics and in the nature of mathematical thinking [8]. Problem posing can support creativity in learning mathematics. Problem posing includes problems in solving activities. The ability of problem posing is positively correlated with problems solving skills [9]. Problems solving and posing skills are among the most fundamental skills in mathematics curriculum [10-11]. These two skills are an essential component of mathematics education [12-13]. When someone makes a question, then he must be able to solve the question that has been submitted. The term "problems posing" has been used to refer both to the generation of new problems and to the reformulation of given problems [14]. In problems posing, someone does not need to make a new question, but they can reformulate the question that has been given by considering the terms and conditions of the previous question.

Problem posing could be done in three forms of mathematical cognitive activity that presolution posing, within-solution posing, and post solution posing [9]. Presolution posing is someone makes a question of the situation given. The situation description given example is as follows.

There are two lines, namely line m and line n. The instruction given is to make one question related to sketching the angle and solve it. The possibility of the problem that could be proposed is "Given the line m and n, draw the angle of 30° with a leg of angel m and n!"



In this case, someone is said to be able in problems posing when the questions made have the right conditions and they can solve it correctly.

Within-solution posing is someone's ability to reformulate a problem as it is being resolved. The description of the submission of this type of problem is as follows.

Students are given a question, "Sketch an ABC equilateral triangle with circumference (k) in cm," The first thing to do is to solve the problem. In the process to solve it, students are asked to make new questions similar to the questions that have been given. The student can make a new question by changing the conditions or the terms of the question that has been given. Some questions that can be made are "sketch an equilateral triangle with circumference (k) in cm,  $10 \le k \le 18$ ", "sketch the isosceles triangle with the circumference (k) in cm,  $15 \le k \le 24$ ". The type the problems posing can be used when students experience difficulties during the process of solving the problem.

Post solution posing that is when someone is asked to modify the purpose or condition of the problem that has been solved to make a new question.

Students are given a question, "sketch an ABC equilateral triangle with circumference (k) in cm,  $15 \le k \le 24$  ". The first thing to do is to solve the problem. After students solved the problem, they are asked to make a new question. Some questions that can be asked are "Attention the ABC triangle above. Sketch an equilateral triangle DEF with AB: DE = 3: 1 "," Sketch anisosceles triangle with height (t) in cm,  $3 \le t \le 6$ ".

Problem posing has several meanings, which are a) formulating a simple question or re-formulating questions with some adjustments to make it simpler, b) formulating a question which has several

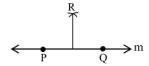
IOP Conf. Series: Journal of Physics: Conf. Series 1470 (2020) 012066

doi:10.1088/1742-6596/1470/1/012066

conditions in a specific question which need to be solved in order to find an alternative way in solving the question or to find another relevant question, c) formulating or creating a problem from the available set of questions, this is better done before, while or after solving a specific problem or problem [15]. Classification of problems posing tasks) free situations, students propose problem without any restriction, b) semi-structured situations, students propose similar problem with given problem or propose problems based on specific pictures and diagrams, c) structured problem-posing situations, students propose problem by reformulating solved problem or by manipulating the goals of given problems [16] Student's inadequacy to solve some proposed questions (Initial question) could be overcome by giving or proposing another relevant question which is still relevant to the difficulties that the students encountered in solving the initial question. The situation as mentioned above could be described as follows.

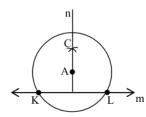
Given information: There is a line m and there is a point A outside the line m. The question following that information: Formulate a question which is dealing with sketch an angle and intersect a line, and then solve the question that you already made! The possible question that the student will formulate; "In the given information, there is a line m and point A which is located outside line m, draw a figure of straight lines which intersect line m and point A." When student encountered difficulties in solving that initial question, they can propose and formulate another question which still has relevancy with the initial question, for example: Draw a straight line that in lines with line m.

New question:



- 1. Sketch a figure of line m
- 2. Sketch a figure of point P and point Q on line m,  $P \neq Q$
- 3. Make a protactor from line P and line Q with the same amount of degrees.
- 4. Intersect both degrees on point R

Initial Question:



- 1. Sketch a figure of line m
- 2. Sketch a figure of point A outside the line m
- Sketch a circular protractor which centralized in A and intersect the line m on point K and point L
- Sketch a protractor from point K and point L without changing the amount of degrees, intersect in point C
- 5. Connect the point C and point A until intersect the line m
- $6. n \perp m$

When students proposing a question and finding difficult to solve that question, then they can propose or formulate a simpler question that could help them solve the initial question. This new question must be relevant to the difficulties that student had encountered on the initial question. However, if someone could solve the initial question, then they must propose another new question which still has relevancy with the given information. This proposing a question activity can become an effective strategy in helping a student to propose a question. This following figure is a strategic chart in question proposing activity as design learning.

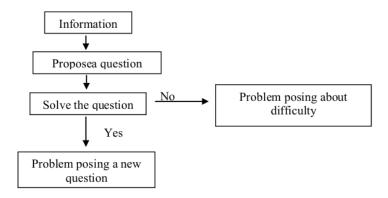


Figure 1. Design Learning of Problem Posing in Geometri Lukis

Problem posing as a tool for studying cognitive processes, it can be used to investigate the transfer of concepts across context, and to identify student's knowledge [17]. An individual mathematical experience could help them on their success in problems posing activity. Students should also have some experience recognizing and formulating their own problems, an activity which is at the heart of doing mathematics [18].

#### 2.2. Local Instruction Theory

The aim of this study is to design learning Geometri Lukis (sketch of lines, angles, and triangles) based on problems posing theory. The activity of design research aims to produce a local instructional theory (LIT). LIT is a theory that describes conjecture about learning trajectories on a topic, a series of learning activities and steps used to support learning processes [19].

#### 3. Method

Design Research is a method in this study. The step of design research includes preparing for the experiment, the design experiment, and the retrospective analysis [20]. The first step, we formulated a HLT (Hypothetical Learning Trajectory) for learning the problems posing in Geometri Lukis. It consists of activity to achieve students learning goals and a conjectured learning process to sketch of lines, angles, and triangles. This study presents the Preliminary Design to sketch of lines, angles, and triangles.

#### 3.1. Participants

The subject of this study was involving 6 pre-service mathematics teachers the 4<sup>th</sup>-semester mathematics education STKIP PGRI Sidoarjo. The six students were selected by the lecturers.

## 3.2. Data collection and analysis

#### Preliminary Design

The main goal in the Preliminary Design is formulating the hypothetical learning trajectory (HLT) that is elaborated and corrected during the experiment [20]. HLT is dynamic and can be adapted to students' thinking strategies during the design experiment. The first step that must be done at this stage is to review the literature on sketching lines, angles and triangles and the design research method as the basis for designing learning trajectories. The things done at these steps are (1) analyzing the learning objectives, (2) determining the initial conditions of the study, (3) designing and discussing the conjecture, design learning or HLT to be developed.

The research design can be described as follows.

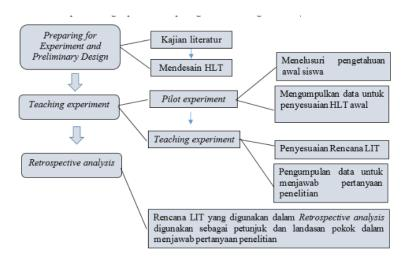


Figure 2. Diagram of Design Research

#### 4 Results

This study produces a learning trajectory of problems posing sketch lines, angles, and triangles which in turn can contribute to developing *Local Instructional Theory* (LIT). Result and discussion can be described as follows.

In this step, we developed a design learning of problem posing in *Geometri Lukis*. This result can be used to develop a *hypothetical learning trajectory* (HLT). An overview of activities developed in the design learning stage first is all students can propose a question about sketch lines, angles, and finish it. The second stage is students could propose new question related to difficulties incomplete question the beginning. The third stage is when students could complete question beginning, then they could propose question another new one is appropriate with condition and term are given.

Compilation HLT preceded by analysis activity that aims to make learning curriculum designed corresponding with curriculum mathematics applicable for 4<sup>th</sup>-semester mathematics education students as the subject in activities learning. The Analysis covers determination teaching material and indicator learning. Learning outcomes of this material are solving the problem of *Geometri Lukis*. Focus the learning has proposed the question to sketch lines, angles, and triangles. The Indicator in learning that is able to propose questions related sketch of angles and lines according to condition and term givenand solve it; able to propose new questions related difficulties incomplete question the beginning and solve it; able to propose question another new one and solve it, when students could complete question beginning.

The next activity is an analysis of the results of the students' pre-test about propose questions related to sketching lines, angles, and triangles. The Pre-test was given to 32subjects. The following is one of the results of a subject's pre-test.

PRETES Nama: lin Dincati Petunjuk: 1. Buatlah soal yang berkaitan dengan melukis garis dan suduti 1) Bagaimana Cara untuk melukis sudut yang Sama besar migatkana? Misalkan kita punga atan mengganbar sudut ABC dengan langkah 1. Gambourrups govis AB 2. Sunakan jangka untuk busur lingtaran dengan pisat di titik B don BD Sebagai jari2

IOP Conf. Series: Journal of Physics: Conf. Series 1470 (2020) 012066 doi:10.1088/1742-6596/1470/1/012066

Figure 3. Example of results pretest

The pre-test results above show that ability proposes question student not yet looked with good. This is proven with wrong answer form settlement question number 1 submitted. While that, the number 2 shown that wrong in propose question to sketch triangle. Results this to show need design activities that can improve the ability of problem posing. Results interview to show that when they have made a question, they have difficulty solving it.

Therefore, in the design of learning developed hypothetical learning trajectory (HLT). The activity of this design learning is presented in the following table.

Table 1. Activity of design learning of problem posing in Geometri Lukis related sketch of lines, angle, and triangle

Number	Activity	Goal
1	Sketch lines and angles	Propose questions related to the procedure of sketch lines and angels according to condition and term have given and solved it
2	Sketch lines or angles	Propose new question to difficulties incomplete question the beginning and solve it
3	Sketch lines and angle	Propose another new question is appropriate with condition and term to have given and solve itwhen students could complete question beginning

## 4.1. The teaching sequences

#### 1) Activity 1

In this activity, students propose questions related to the procedure of sketch lines and angels according to condition and term have given and solve it. Students are given information relating with points and line,

"There is a line m and point A is outside the line m".

IOP Conf. Series: Journal of Physics: Conf. Series 1470 (2020) 012066

doi:10.1088/1742-6596/1470/1/012066

#### Tasks are given to students

"Propose a questions related sketch of lines and angles, then solve the problem."

Some student test results are presented as follows.




Figure 4. Result of Activity 1

Four students could propose a question and solve it correctly. One student proposes a question and solves it; however, do an error. One other student, doing error in propose questions the beginning.

#### 2) Activity 2

Activity 2, the students propose a new question to difficulties incomplete question the beginning and solve it. Students are given information below.

"There is a line m and point A is outside the line m".

# Tasks are given to students

"Propose a questions related sketch of lines and angles, then solve the problem. If you difficulty solve that, propose some question related to difficulty when solving question beginning and solve it"

This activity could help students to solve the beginning question. The question related to difficulties proposed by students can be simpler. They can learn to relate theories about sketch line and angle.

#### 3) Activity 3

Propose another new question is appropriate with condition and term to have given and solve it when students could complete question beginning.

The information:

"There is a line m and point A is outside the line m".

## Tasks are given to students

"Propose a questions related sketch of lines and angles, then solve the problem. If you could solve it, make another new question related tosketching lines and angles and solve it."

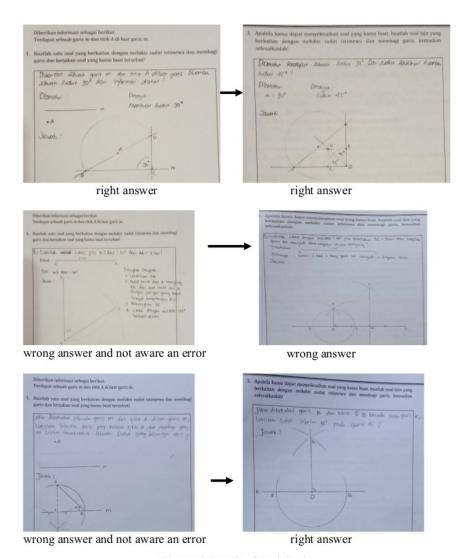


Figure 5. Result of Activity 3

According to three activities, there are four students could propose questions related term given and solve it with right. But the wrong one from fourth students that does error on proposing a new question in activity 3.

One another student propose a question and solve it; however, do an error in activity 1. He has not realized that the question was proposed is wrong. He too does error on proposing new question in activity 3.

The last student, doing error in proposing question in beginning. He has not realized that the question was proposed is wrong. However, he able to propose a new question and solve it with right in activity 3.

The results of the pilot project step can be seen in the following table.

Table 2. Result of Activity 1, 2, and 3

Droblem Desing -	Activity				
Problem Posing —	1	2	3		
True	4	2	3		
False	2	4	3		

#### 5. Discussion and Conclusion

Four students out of six students could propose a question and solution correctly by this learning design study. Lack of experience and knowledge causes the low ability of problems posing [21-22]. In this study, prospective teachers have less knowledge and less experience in problems posing related *Geometri Lukis* so that it affects the low ability of problem posing. At the beginning of this learning design, HLT development was used as the initial method on problem posing about sketch of lines and angles. The next step of this research will use HLT on a pilot project. The draft of this research's learning design supports the students' ability to pose a question for prospective teachers. Generally, some activities on the learning design of this study can support problem posing of Geometri Lukis.

#### References

- Aslan-Tutak and F Adams T L 2015 A Study of geometry content knowledge of elementary preservice teachers International Electronic Journal of Elementary Education 7 301-18
- [2] Ball D L, Thames M H and Phelps G 2008 Content knowledge for teaching: What makes it special? *Journal of Teacher Education* 59 389-407
- [3] Goos M 2013 Knowledge for teaching secondary school mathematics: What counts? International Journal of Mathematical Education in Science and Technology 44 972-83
- [4] Mewborn D 2001 Teachers content knowledge, teacher education, and their effects on the preparation of elementary teachers in the United States Mathematics Teacher Education and Development 3 28-36
- [5] Iskenderoglu T A 2018 Fraction multiplication and division word problems posed by different years of pre-service elementary mathematics teachers European Journal of Educational Research 7 373-85
- [6] Cankoy O and Darbaz S 2010 Effect of a problem posing based problem solving instruction on understanding problem *Hacettepe University Journal of Education* 38 11-24
- [7] Turhan B and Guven M. 2014 The effect of mathematics instruction with problem posing approach on problem solving success, problem posing ability and views towards mathematics Cukurova University Faculty of Education Journal 43 217-34
- [8] Silver E A, Downs J M, Leung S S and Kenny P A 1996 Posing mathematical problems: An exploratory study JRME 27 293-309
- [9] Silver E A and Chai J 1996 An analysis of arithmetic problem posing by middle school students Journal For Research In Mathematics Education 27 521-39
- [10] Abramovich S 2014 Revisiting mathematical problem solving and posing in the digital era: toward pedagogically sound uses of modern technology *International Journal of Mathematical Education in Science and Technology* 45 1034-52
- [11] Chen L, Dooren W V, Chen Q and Verschaffel L 2011 An investigation on Chinese teachers' realistic problem posing and problem solving ability and beliefs *International Journal of Science and Mathematics Education* 9 919-48
- [12] Dede Y and Yaman S 2005 Identification of mathematical problem posing and problem solving skills for prospective mathematics teachers Eurasian Journal of Educational Research 18 236–52
- [13] Leung S S 1996 Problem posing as assessment: Reflections and re-constructions The Mathematics Educators 1 159–71
- [14] Silver E A 1994 On mathematical problem posing, For the Learning of Mathematics 14 19-28
- [15] Siswono T Y E 2018 Pembelajaran Matematika Berbasis Pengajuan dan Pemecahan Masalah

- (Bandung: PT Remaja Rosdakarya)
- [16] Stoyanova E 2000 Empowering students' problem solving via problem posing: The art of framing "good" questions Australian Mathematics Teacher 56 33–7
- [17] Christou C, Mousoulides N, Pitta-Pantasi D and Siraman B 2005 An empirical taxonomy of problem posing processes ZDM 37 149-58
- [18] National Council of Teachers of Mathematics 1989 Curriculum and evaluation standards for school mathematics (Reston, VA: NCTM)
- [19] Gravemeijer K 2004 Local instruction theories as means of support for teachers in reform mathematics education *Mathematical Thinking and Learning* **6** 105-28
- [20] Gravemeijer K and Cobb P 2006 Design research from a learning design perspective *Educational Design Research* pp 17-51
- [21] Kar T 2015 Analysis of problems posed by sixth-grade middle school students for the addition of fractions in terms of semantic structures *International Journal of Mathematical Education* in Science and Technology 46 1-16
- [22] Luo F 2009 Evaluating the effectiveness and insights of pre-service elementary teachers' abilities to construct word problems for fraction multiplication *Journal of Mathematics* Education 2 83–98

Nuriyatin_	_2020_J	Phys	_Conf	_Ser	_1470_	_012066_	report1
ORIGINALITY REF	PORT						

SIMILARITY INDEX

INTERNET SOURCES

**PUBLICATIONS** 

STUDENT PAPERS

MATCH ALL SOURCES (ONLY SELECTED SOURCE PRINTED)

11%

★ Andriyani, D Juniati. "Learning the relation between quadrilateral using geometry's puzzle for blind students", Journal of Physics: Conference Series, 2020 Publication

Exclude quotes On Exclude matches

Exclude bibliography

< 5%